CHAMPION | Defender F650





COMFORT, QUALITY AND DEPENDABILITY.

The Defender F650, built on the rugged F650 chassis, offers diesel and gas engine options. Available in 96" or 102" wide body, it eliminates narrow aisles. With a wide entry door, deep step treads, spacious headroom, and various configurations, the Defender F650 provides a versatile solution for any need.

PASSENGERS

BUS LENGTH

BUS CHASSIS

WHEELCHAIR



01111111



Up to 45

32' - 40'

Ford F650

Side Access

28 passenger + 2 wheelchair 1 passenger foldaway and 2 passenger flip seats + driver






29 passenger w/rear luggage + driver






36 passenger + 2 wheelchair 1 passenger foldaway and 2 passenger flip seats + driver






37 passenger + driver





39 passenger w/rear luggage + driver





45 passenger + driver





32'
230"
Ford F650
7.3L Gas/6.7L Diesel
25,999 lb.
33
96"/102"
126"
93"/99"
81"
42.5"
14"
9.5"
9.38"
35.75"
31"
30"

36'
260"
Ford F650
7.3L Gas/6.7L Dies
25,999 lb.
39
96"/102"
126"
93"/99"
81"
42.5"
14"
9.5"
9.38"
35.75"
31"
30"

40'
291"
Ford F650
7.3L Gas/6.7L Diesel
25,999 lb.
45
96"/102"
126"
93"/99"
81"
42.5"
14"
9.5"
9.38"
35.75"
31"
30"

^{*}All passenger capacities are references and subject to final weight analysis













Standard Exterior Feature Highlights

- Fully welded corrosion-preventative coated aluminized steel cage construction with laminated sidewall structure meeting all applicable FMVSS requirements
- "Starview" drivers visibility window in front of entry door
- Electric actuated passenger entry door with full length glass
- 36" wide x 36" high upper double T-Slider tempered safety glass windows with climate control tint
- Black powder coated steel rear bumper
- Rear mud flaps
- Molded wheel flares
- Pre-painted white galvanized steel sidewalls and skirts
- Fiberglass front and rear caps
- One-piece seamless FRP (fiberglass reinforced plastic) roof
- Breakaway rearview mirrors with built-in convex
- Sealed LED stop, tail, and turn signal lights with reverse lights
- Exterior LED front and rear marker lights

Standard Interior Feature Highlights

- 93" interior width
- 96" exterior width
- 81" interior floor to ceiling height with standard floor
- Black slip resistant Gerflor floor covering
- 5/8" marine tech plywood flooring
- Coved flooring to bottom of seat track
- Gray padded vinyl or cloth interior
- White step nosing at passenger door
- 1.25" left hand vertical passenger assist rail at entry door
- LED entry door step well lights
- LED driver and passenger area lighting
- FlexTech Electrical System
- Backup camera system with 7" monitor/rearview mirror combo
- Non-retractable seat belts

Popular Option Highlights

- 102" wide body option
- Stainless steel wheel inserts
- Luggage storage areas (overhead luggage racks with reading lights, interior luggage racks, rear storage area)
- Rear emergency door with window(s)
- Passenger area rear heat and air conditioning
- Passenger grab rails
- Audio and video systems
- Mid back or high back seating
- ADA and FMVSS compliant wheelchair lifts and securement systems
- Fiberglass sidewalls and skirts



Learn more at forestriverbus.com/ Champion/ Defender-F650

© 2025 Forest River Bus, LLC. All information contained on this website is believed to be accurate at the time of publication. However, during the model year, it may be necessary to make revisions, and Forest River Bus reserves the right to make changes without notice, including prices, colors, materials, equipment, and specifications, as well as the addition of new models and the discontinuance of models shown on this website. Therefore, please consult with your Forest River Bus dealer and confirm the existence of any material, design, or specifications before your purchase.