
STARCRAFT | Allstar





SAFETY. PERFORMANCE. DURABILITY.

The Starcraft Allstar remains one of the best-selling shuttle buses in the market. Standard equipment includes a backup camera for safety and 4-inch low standard floor wheel wells for passenger seating comfort, making the Allstar a great addition to any fleet.

E350/450

PASSENGERS BUS LENGTH BUS CHASSIS WHEELCHAIR



12 passenger + 2 wheelchair w/foldaway seats + driver



法选卷

16

16 passenger + 2 wheelchair w/foldaway seats + driver





20 passenger w/interior luggage + driver

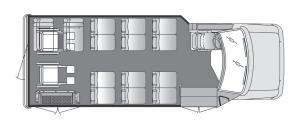


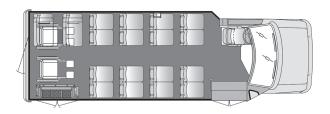
21 passenger w/rear luggage + driver

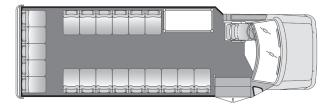


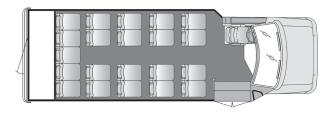
25 passenger + driver

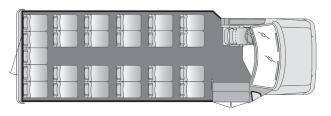












25

Length 20' Wheelbase 138" Chassis E350 Engine 7.3L Gas **GVWR** 11,500 lb. Passenger Capacity* 17 Overall Width 96" Overall Height 115" Interior Width 93" Interior Height 80" Ground to Int. Floor 30" Ground to 1st Step 12" Step Riser 9" Step Tread 11.5" Step Width 35.75" 31" Entry Door Clear Opening w/One Grab Rail Entry Door Clear Opening w/Two Grab Rails 30"

22' 158" E450 7.3L Gas 12,500 lb. 21 96" 115" 93" 80" 30" 12" 9" 11.5" 35.75" 31" 30"

24' 25' 158" 190" E450 E450 7.3L Gas 7.3L Gas 14,5000 lb. 14,500 lb. 21 25 96" 96" 116" 116" 93" 93" 80" 80" 30" 30" 12" 12" 9" 9" 11.5" 11.5" 35.75" 35.75" 31" 31" 30" 30"

^{*}All passenger capacities are references and subject to final weight analysis











Standard Exterior Feature Highlights

- Fully welded steel cage construction meeting all applicable FMVSS requirements
- "Starview" drivers visibility window in front of entry door
- Electric actuated passenger entry door with full length glass
- 36" wide x 36" high upper double T-Slider tempered safety glass windows with climate control tint
- Black powder coated steel rear bumper
- Rear mud flaps
- Pre-painted white aluminum sidewall and skirts
- Fiberglass front and rear caps
- One-piece seamless FRP (fiberglass reinforced plastic) roof
- Breakaway rearview mirrors with built-in convex
- Sealed LED stop, tail, and turn signal lights with LED back-up lights
- LED front and rear marker lights
- Exterior graphics package available in three colors (blue, green or burgundy)

Standard Interior Feature Highlights

- 93" interior width
- 80" interior floor to ceiling height with standard floor (raised floor is 75")
- Floor and wall seat track for flexible seating
- Black slip resistant floor covering
- 5/8" exterior grade plywood flooring
- Ceiling and rear wall fabric for sound abatement
- FRP (fiberglass reinforced plastic) sidewalls for ease of cleaning
- White step nosing
- 1.25" left hand vertical passenger assist rail at entry door
- Intermotive FlexTech Electrical System
- LED entry door step well lights
- LED driver and passenger area lighting
- Non-retractable seat belts

Popular Option Highlights

- Stainless steel wheel inserts
- Luggage Storage areas (overhead luggage racks with reading lights, interior luggage racks, rear luggage area)
- Rear emergency door with window(s)
- Passenger area rear heat and air conditioning
- Passenger grab rails
- Padded vinyl or cloth walls and ceiling
- Audio and video systems
- Mid back or high back seating
- ADA and FMVSS compliant wheel chair lifts and securement systems
- Fiberglass side walls and skirts



Learn more at forestriverbus.com/ starcraft/allstar

© 2025 Forest River Bus, LLC. All information contained on this website is believed to be accurate at the time of publication. However, during the model year, it may be necessary to make revisions, and Forest River Bus reserves the right to make changes without notice, including prices, colors, materials, equipment, and specifications, as well as the addition of new models and the discontinuance of models shown on this website. Therefore, please consult with your Forest River Bus dealer and confirm the existence of any material, design, or specifications before your purchase.