
STARCRAFT | MVP





SAFETY. PERFORMANCE. DURABILITY.

The Starcraft MVP provides the highest capacity on a Ford cutaway, seating 28 passengers or 24 passengers plus luggage, giving you the space you need without needing a larger bus.

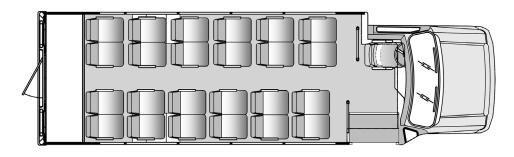
PASSENGERS BUS LENGTH BUS CHASSIS



Up to 28 27' - 27' Ford E450

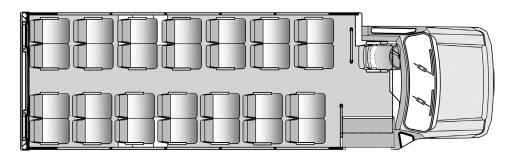
24 passenger w/rear luggage + driver

ė dė



28 passenger + driver





| Length | 27' |
|---|------------|
| Wheelbase | 212" |
| Chassis | Ford E450 |
| Engine | 7.3L Gas |
| GVWR | 14,500 lb. |
| Passenger Capacity* | 28 |
| Overall Width | 93" |
| Overall Height | 81" |
| Interior Width | 96" |
| Interior Height | 117" |
| Ground to Int. Floor | 28" |
| Ground to 1st Step | 10" |
| Step Riser | 9" |
| Step Tread | 11.5" |
| Step Width | 35.75" |
| Entry Door Clear Opening w/One Grab Rail | 31" |
| Entry Door Clear Opening w/Two Grab Rails | 30" |

 $^{^\}star \text{All}$ passenger capacities are references and subject to final weight analysis









Standard Exterior Feature Highlights

- Fully welded steel cage construction meeting all applicable FMVSS requirements
- "Starview" drivers visibility window in front of entry door
- Electric actuated passenger entry door with full length glass
- 36" wide x 36" high upper t-slider solid tempered safety glass window with climate control tint
- Black powder coated steel rear bumper
- Rear mud flaps
- Fiberglass front and rear caps
- Pre-painted white aluminum sidewalls and skirts
- One-piece seamless FRP (fiberglass reinforced plastic) roof
- Breakaway rearview mirrors with built-in convex
- Sealed LED stop, tail, and turn signal lights with LED reverse lights
- LED front and rear marker lights
- LED exterior skirt mounted entry door light
- Exterior graphics package available in three colors (blue, green or burgundy)

Standard Interior Feature Highlights

- 93" interior width
- 81.5" interior floor to ceiling height with standard floor
- Floor and wall seat track for flexible seating
- Black slip-resistant flooring
- 5/8" exterior grade plywood flooring
- Ceiling and rear wall fabric for sound abatement
- FRP (fiberglass reinforced plastic) sidewalls for ease of cleaning
- White step nosing
- 1.25" left hand vertical passenger assist rail at entry door
- Intermotive FlexTech Electrical System
- LED Entry door step well lights
- LED driver and passenger area lighting
- Non-retractable seat belts

Popular Option Highlights

- Stainless steel wheel inserts
- Luggage Storage areas (overhead luggage racks with reading lights, interior luggage racks, rear luggage area)
- Rear emergency door with window(s)
- Passenger area rear heat and air conditioning
- · Complete rubber flooring
- Passenger grab rails
- Padded vinyl or cloth walls and ceiling
- Audio and video systems
- Mid back or high back seating



Learn more at forestriverbus.com/ Starcraft/MVP

© 2025 Forest River Bus, LLC. All information contained on this website is believed to be accurate at the time of publication. However, during the model year, it may be necessary to make revisions, and Forest River Bus reserves the right to make changes without notice, including prices, colors, materials, equipment, and specifications, as well as the addition of new models and the discontinuance of models shown on this website. Therefore, please consult with your Forest River Bus dealer and confirm the existence of any material, design, or specifications before your purchase.