
STARCRAFT | Starlight Transit





SAFETY. PERFORMANCE. DURABILITY.

The Starlite's narrow body and tight turning radius make it easy to handle, a feature drivers will appreciate. Passengers benefit from the wide entry door and deep steps for easy access. It is ideal for those seeking a smaller shuttle bus or an alternative to a raised-roof van.

PASSENGERS BUS LENGTH BUS CHASSIS WHEELCHAIR



80

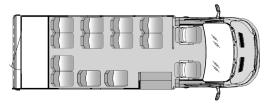
8 passenger + 2 wheelchair + driver

法选选

12

12 passenger w/rear luggage + driver & copilot

k d k



13

13 passenger + driver & copilot

ĿĖĖ

14

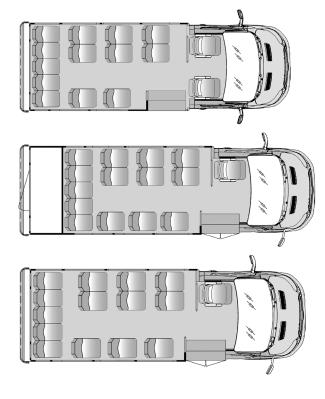
14 passenger w/rear luggage + driver

K II K

14

14 passenger + driver





Length			
Wheelbase			
Chassis			
Engine			
GVWR			
Passenger Capacity [*]			
Overall Width			
Overall Height			
Interior Width			
Interior Height			
Ground to Int. Floor			
Ground to 1st Step			
Step Riser			
Step Tread			
Step Width			
Entry Door Clear Opening w/One Grab Rail			
Entry Door Clear Opening w/Two Grab Rails			

Ford Transit
3.5L Gas
10,360 lb.
14
84"
110"
81"
76"
29"
11 "
9"
9.5"
35.75"
31"
30"

22'

138"

24'
156"
Ford Transit
3.5L Gas
10,360 lb.
14
84"
110"
81"
76"
29"
11"
9"
9.7"
35.75"
31"
30"

 $^{^\}star \text{All}$ passenger capacities are references and subject to final weight analysis











Standard Exterior Feature Highlights

- Fully welded steel cage construction meeting all applicable FMVSS requirements
- 10" ground to first step at entry door
- 109" overall exterior height (depending on options)
- "Super Starview" drivers visibility window in front of entry door
- Electric actuated passenger entry door with full length glass
- 36" high x 36" wide high upper double T-Slider tempered safety glass windows with climate control tint
- Black powder coated steel rear bumper
- Rear mud flaps
- Pre-painted white aluminum side and skirts
- Fiberglass front and rear cap
- One-piece seamless FRP (fiberglass reinforced plastic) roof
- Breakaway rearview mirrors with built-in convex
- Drip rail over all windows and passenger door openings
- LED front and rear marker lights
- $\bullet~$ LED stop, tail, and turn signal lights including back-up lights
- Exterior graphics package available in three colors (blue, green, or burgundy)

Standard Interior Feature Highlights

- 81" interior width
- 76" interior floor to ceiling height
- Welded floor and wall seat track for flexible seating
- Black slip resistant floor covering
- 5/8" plywood flooring
- Ceiling and rear wall fabric for sound abatement
- FRP (fiberglass reinforced plastic) sidewalls for ease of cleaning
- White step nosing
- 1.25" left hand vertical passenger assist rail at entry door
- Intermotive FlexTech Electrical System

Popular Option Highlights

- Stainless steel wheel inserts
- Luggage Storage areas (overhead luggage racks with reading lights, interior luggage racks, rear luggage area)
- Rear emergency door with window(s)
- Passenger area rear heat and air conditioning
- Passenger grab rails
- Padded vinyl or cloth walls and ceiling
- Audio and video systems
- Bonded windows
- ADA and FMVSS compliant wheel chair lifts and securement systems



Learn more at forestriverbus.com/ Starcraft/ Starlite-Transit

© 2025 Forest River Bus, LLC. All information contained on this website is believed to be accurate at the time of publication. However, during the model year, it may be necessary to make revisions, and Forest River Bus reserves the right to make changes without notice, including prices, colors, materials, equipment, and specifications, as well as the addition of new models and the discontinuance of models shown on this website. Therefore, please consult with your Forest River Bus dealer and confirm the existence of any material, design, or specifications before your purchase.